
AMC214





KEY FEATURES

- AMC.2 compliant (1000-BaseBX)
- GbE via SFP
- Dual Clock and Data Recovery (CDR)
- Fiber or Copper option
- OS support for:
 - OS independent

The AMC214 is a single-width, mid-height AdvancedMCTM (AMC) based on the AMC.2 specification (full-height option available). The AMC214 provides Dual Gigabit Ethernet via SFP.

VadaTech AMC214 converts ports zero and one which are 1000-baseBX for GbE applications to SFP. This allows the ports to be uplink to other systems via front panel Fiber or Copper.

The onboard Dual Clock and Data Recovery eliminates jitter transfer as well as amplification of the signal.

VadaTech can modify this product to meet special customer requirements without NRE (minimum order placement is required).



SPECIFICATIONS

Architecture		
Physical	Dimensions	Single-Width, Mid-Height Front Panel (option for full-height)
		Width: 2.89 in. (73.5 mm)
		Depth: 7.11 in. (180.6 mm)
Туре	AMC Ethernet	GbE
		Dual-port Dual-port
		Gb/s per port
Standards	<u>'</u>	
AMC	Туре	AMC.2
Module Management	IPMI	IPMI Version 2.0
	Ports	0 and 1
Configuration		
Power	AMC214	4W
Environmental	Temperature	Operating Temperature: 0° to 65° C (Air flow requirement is to be greater than 200 LFM)
		Storage Temperature: -40° to +90° C
	Vibration	1G, 5-500Hz each axis
	Shock	30Gs each axis
	Relative Humidity	5 to 95 percent, non-condensing
Front Panel	Interface Connectors	Dual SFP Connectors
	LEDs	IPMI Management Control
		Activity
	Mechanical	Hot Swap Ejector Handle
Software Support	Operating Systems	Independent
Other		
MTBF	MIL Handbook 217-F > TBD Hrs.	
Certifications	Designed to meet FCC, CE and UL certifications where applicable	
Standards	VadaTech is certified to both the ISO9001:2000 and AS9100B:2004 standards	
Compliance	RoHS and NEBS	
Warranty	Two (2) years.	
	The VadaTech logo is a registered trademark of VadaTech, Inc. Other registered trademarks are the property of their	
Trademarks and Logos	respective owners. AdvancedMC TM and the AdvancedTCA TM logo are trademarks of the PCI Industrial Computers Manufacturers Group. All rights reserved. Specification subject to change without notice.	

Email: info@vadatech.com • www.vadatech.com

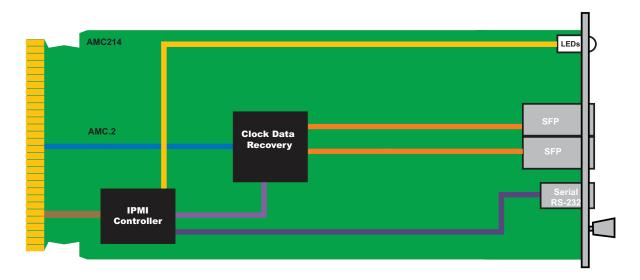
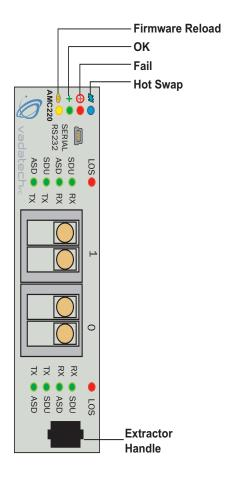


FIGURE 1. AMC214 Functional Block Diagram

FIGURE 2. AMC214 Front Panel



ORDERING OPTIONS

AMC214 - AOC - 000 - OHJ

A = Front Panel Interface

- 0 = None (No Transceiver)
- 1 = Copper RJ-45
- 2 = Fiber LC/SX (850nm)
- 3 = Fiber LC/LX (1310nm)
- 4 = Reserved
- 5 = Reserved
- 6 = Combination (contact Sales)

H = Operating Temp

- 1 = Commercial
- 2 = Industrial

C = Front Panel Height

- 1 = Reserved
- 2 = Mid-Height
- 3 = Full-Height

J = Conformal Coating

- 0 = None
- 1 = Humiseal 1A33 Polyurethane
- 2 = Humiseal 1B31 Acrylic



Document No_____ Date:. November 2008, Pass one

